



Dealer Loupes Guide





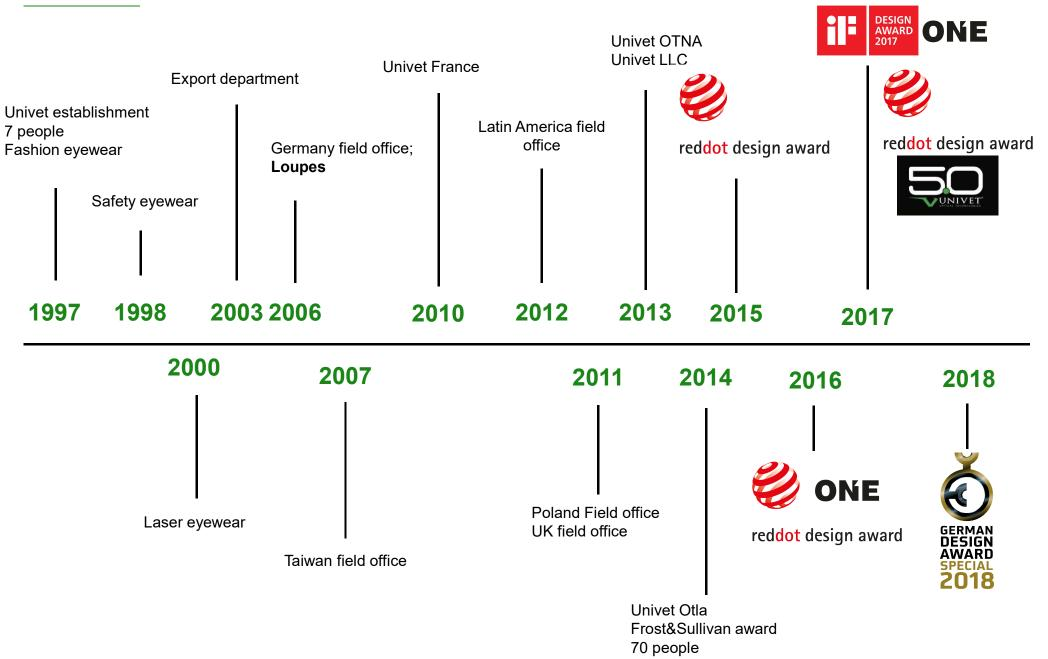
Univet at a glance



- company established in 1997
- 125 employees
- HQ Italy; Branches in France, Canada, USA, Russia, Brazil
- 4 business units: safety eyewear / loupes / laser safety eyewear / Vision AR-EyeTech Lab
- 75 export countries
- Design and Technology Awarded



TIMELINE





2014 European Technology Leadership Award

Received from Frost & Sullivan Association

Reason: for the development of a pioneering technology that not only enhances current products, but also enables the development of newer products and applications

The award recognizes the high market acceptance potential of the recipient's technology."









reddot design award winner 2015





reddot award 2016 winner



ONE













reddot design award winner 2017



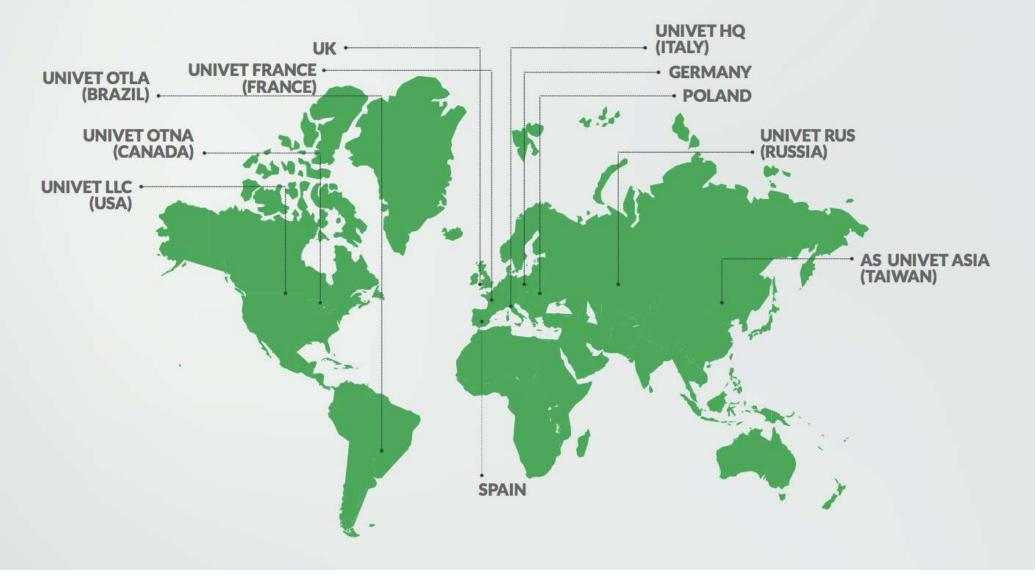


Jury statement

The ONE loupe glasses unite quality, well-organised functionality and optimal wearability in an appealing, contemporary design.



Where: close to our customers





PPE SAFETY EYEWEAR - CORE BUSINESS





Univet: premium loupes with hi-res optics and high class frames. 100% Made in Italy.

- 1. No anonymous products with lack of style and cheap mate
- 2. No cheap products;
- 3. No heavy and uncomfortable loupes.

Join the Italian style





Could you live without Loupes?

Lucky Winner of The Dental Circle prize draw, Laura Warburton explains how she wouldn't be without **Univet Loupes from Optident**



'As a dentist I'm acutely aware of bringing the best possible technological advances to the forefront when dealing with patients who require both basic and more demanding dental procedures. On a very practical note one of the major contributors to this process is the use of dental loupes which allow me to get the most accurate visual state of play.



important and vital element of ensuring best possible treatment for my patients would be lost.

'I have always used Univet loupes from Optident. They are a leading brand whose quality is undeniable, comfort is personally tailored and, importantly, value for money is excellent across the product range. I have



nurse, I always warited to be as cicse to the patient as possible so a good field of vision to ensure I was aspirating successfully for the t also as I was very interested in the treatment being carried out (hence to become a dental therapisti. The dental therapist I worked with would d fall in if I got any closer. Now, as a dental therepist, despite training on c, lifeel just the same. I want to make sure I can mally see everything d would frequently feel myself naturally getting obser to the patient. t I wanted more light, too - you can never have too much light to hat mouth so I can see it in all its glory. Occasionally, since becoming arapist, I have experienced problems with my back and so decided it. o find something to aid my posture and vision.

sh Dental Association conference. I browsed a variety of dental louces ployer; there were many companies offering loupes at a range of ind a pair I liked, the Univet TTL Loupes Galilean - Techne with 2x on and arranged to have my eyes measured. I decided to just go for as my employer already had a spare light that was compatible with the ich he kindly offered to loan me. Once I had had my eyes measured, rt wat in excitement until they arrived in a nice little box revealing my personalised with my name. I was so excited to try them. The first them I had a headache, this may have been as I was not used to the on or maybe I was going to have a headache that day anyway, who from then on I didn't have any further headaches when wearing them.

and uses

O vision already but find my vision is enhanced with the loupes and wearing the loupes will help protect them from fatigue. It is amazing can see with them, the fine calculus deposits, the readed margins of naivee and the margins of cavities. I fell in love with them instantly, I feel the loupes my posture has improved. Loupes are designed to only be ten you are in the correct working posture so I don't feel myself getting doser to my minor when using indirect vision as I can see a magnified it getting close, in fact get too close or try using them for direct vision ars when you are too close and everything does out of focus which is ruch less invasive to the patient and helps maintain that good working

harlie

very good though for anal hygiene instruction as they can hinder ation and look slightly strange to patients especially children. I often Ike Johnny Depp in Charlie and the Chocolate Factory: Jokes aside pes are an amazing tool to aid your clinical practice. They enhance ur working field, could help improve your accuracy during restorations. ve posture to maintain health, keeps a less invasive working distance perator and patient, also owning and using loupes shows your patients. ant to carry out the best possible high standard of care for them and our patients that you have invested in such equipment could help e this, I recently realised that I cannot live without my loupes when I left e of my places of work and had to work at my other place of work for whout them, I falt lost, I realised how reliant I had become on them,

In unes from Onticient have been excellent I eventhing seemed so far away and I wondared how I ever managed without them. They really are worth investing in and, once you try them, you will never go back DH&T

Stainless steel crowns preparations

injections and such).

As a relatively 'young' dentist with

terms of ongoing professional development,

I know I will continue to use dental loupes

for whatever situation I find myself in. My

choices to date in respect of using Univet

aspirations for the future, particularly in

'I'd fall in if I got any closer' - dental therapist Melanie Joyce on why she likes to get up close and personal

Metanie Joyce qualified as a dental therapin in 2010 therais years as a certal russe and currently works in the community dental aervice in Bradtett and it a mixed general practice in Leeds. She is an opmon isoder for hotset Vandert and is also the north east nacesentative and socretary each for the British Association of Dental Theraposts (BACIT). Metanie is guarently furthering her studies by completing a BSc in dental studies at UCLan.

Loupes are great for

- Scaling
- Fissure sealants
- Filings
- Pulpatomies
- Estainless steel crowns preparations

As a dental nurse, I slways wanted to be as close to the patient as possible so I could get a good field of vision to ensure I was aspirating successfully for the patient, but also as I was very interested in the treatment being carried out (hance my desire to become a dental therapist). The dental therapist I worked with would joke that I'd fall in it I got any closer. Now, as a dental therapist, despite training on posture, etc. I feel just the same. I want to make sure I can maily see everything in detai and would frequently feel myself naturally getting closer to the patient. I slways feit I vanted more light, too – you can never have too much light to illuminate that mouth so I can see it in all its glory. Occasionally, since becoming a dental that mouth so I can see it in all the glory block and so decided it was time to find something to aid my posture and vision.

Eyes right

At the British Dental Association conference, I browsed a variety of dental loupes with my employer, there were many companies offering loupes at a range of prices. I found a pair I liked, the Univer TTL Loupes Galilean – Techne with 2x magnification and arranged to have my eyes measured. I decided to just go for the loupes as my employer already had a spare light that was compatible with the loupes, which he kindly offered to loan me. Once I had had my eyes measured, I had a short wait in excitement until they antived in a nice little box revealing my metal case, personalised with my name. I was so excited to try them. The first time I used them I had a headache, this may have been as I was not used to the magnification or maybe I was going to have a headache that day anyway, who knows, but from then on I didn't have any further headaches when wearing them.

Benefits and uses

I have 20:20 vision already but find my vision is enhanced with the loupes and know that wearing the loupes will help protect them from fatigue. It is arriading the detail I can see with them, the fine calculus disposits, the ragged margins of inflamed gingwee and the margins of cauties. I fell in love with them instantly. I feel since using the loupes my posture has improved. Loupes are designed to only be in focus when you are in the correct working posture so I don't feel myself getting doser and doser to my mirror when using indirect vision as I can see a magnified view without getting close, In fact get too close or try using them for direct vision of the uppers when you are too close and everything goes out of focus which is probably much less invasive to the patient and helps maintain that good working posture.

A right Charlie

They aren't very good though for oral hygiene instruction as they can hinder communication and look slightly strange to patients especially children. I often joke I look like Johnny Depp in *Charlie and the Chocolate Factory*. Jokes aside though, loupes are an amazing tool to aid your divicel practice. They enhance vision of your working field, could help improve your accuracy during restonations, help improve posture to maintain health, keeps a less invasive working distance between operator and patient, also owning and using loupes shows your patients that you want to camy out the best possible high standard of care for them and informing your patients that you have invested in such equipment could help them to see this, I recently realised that I cannot live without my loupes when lifet them at one of my places of work and had to work at my other place of work for two days without them. 19st lost, I realised how reliant I had become on them, everything seemed as far away and I wondared how I ever managed without them. They really are worth investing in and, once you try them, you will never go back. **DHAT**







STYLE ITALIANO OFFICIAL PARTNER








- Better Vision
- Ergonomics
- Reduced eye strain/fatigue
- Improved performance
- Improved patient care



TO AVOID A BAD WORKING POSTURE





TO AVOID A BAD WORKING POSTURE

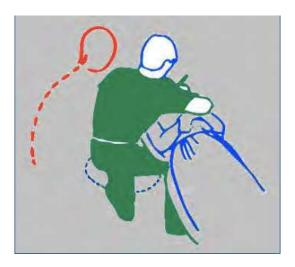


- UNBALANCED FORWARD
 POSITION OF HEAD AND NECK
- WRONG POSTURE OF THE BACK



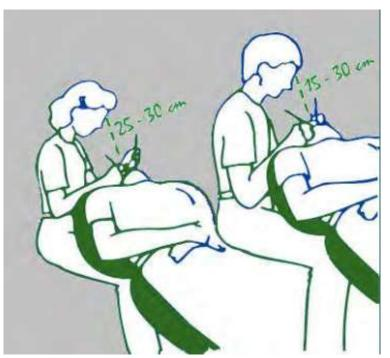


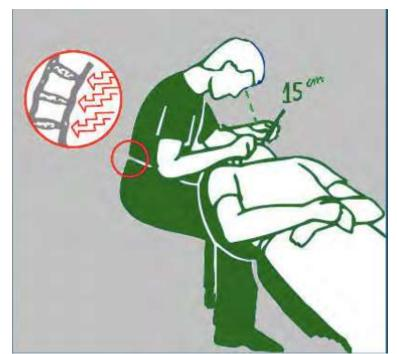
TO AVOID A BAD WORKING POSTURE













WORKING WITH BETTER POSTURE









• 1/3 Dentists Retire Early due to MSD

(Puriene et al. 2007)

- 67% of dental team members develop chronic pain in their career (Puriene et al. 2007)
- 50% of Dental professionals report lower back pain as their primary MSD (Anton, 2002)
- 87% of Dental team members identify at least one MSD (Legget & Smith, 2006)
- 35% of dental professional exhibit two or more MSD's

(Alexopolous et al. 2004)



DENTAL SPECIFIC STATISTICS

Seeing the Oral Cavity

it is the single most important aspect of Dentistry

Take this into consideration:

•20° or more neck flexion for 70% of the working time has been associated with neck pain (Ariens et al. 2001)

•Most dentists and hygienists operate with a forward head posture of at least 30° for 85% of their day (Marklin & Cherney 2005)

•The prevalence of neck pain among dentists hovers around 70% (Lehto et al. 1991)



REDUCE THE EYE FATIGUE

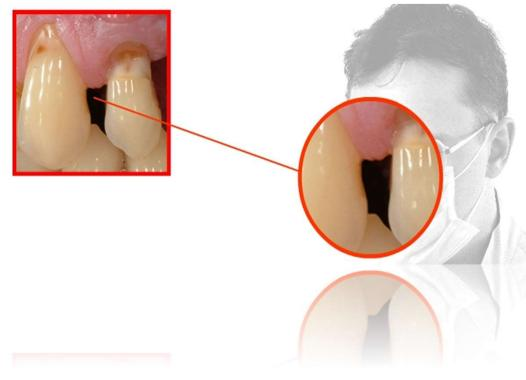




LOUPES HELP THE EYES!



ENHANCE THE VISION



- ACCURATE DIAGNOSIS
- IMPROVE VISUAL ACUITY
- EXCEPTIONAL LEVEL OF PRECISION
- IMPROVED QUALITY PATIENT CARE





SUMMARY

• Wearing loupes will make a long term difference;

• Loupes increase career longevity;

• Patients view loupes as part of dentist's professionalism;

• Magnification systems are now the standard rather than just an option;



how worthy is..

YOUR HEALTH?

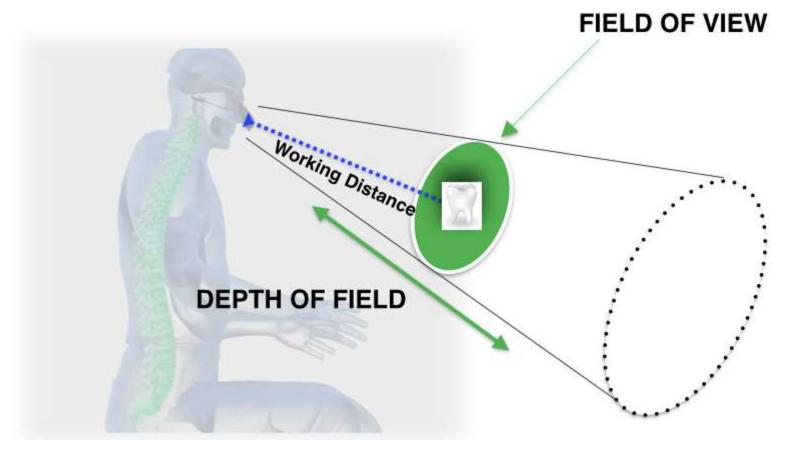
YOUR EYES?

Based on the length of your career, purchasing loupes is a small price to pay for visual acuity and ergonomic benefits.



LOUPES TECHNICAL FEATURES

Magnification
Working Distance
Field of View
Depht of Field






GALILEAN vs PRISMATIC

Galilean




- Smaller magnification
- Lightweight
- No learning curve
- Excellent visual comfort
- Less expensive

Prismatic




Bigger magnification Heavier No optical distortions Narrow field and depth o.v. Best optical quality









magnification = < field size and < field depth
 magnification = > aberration








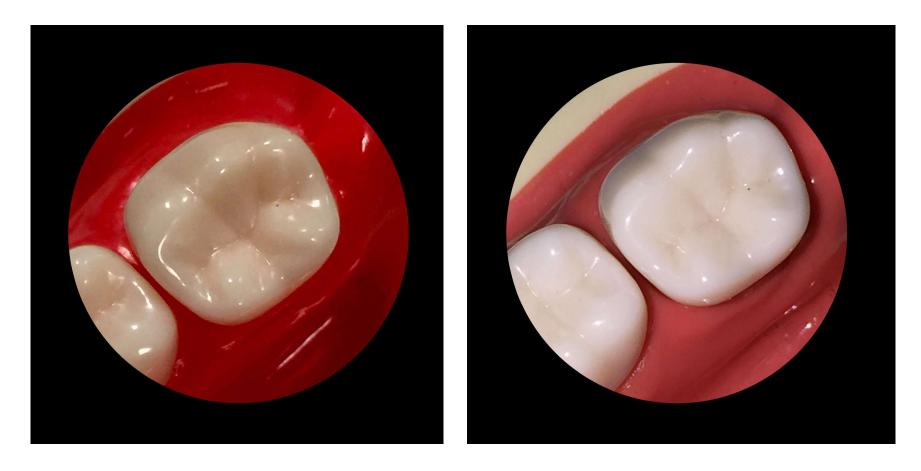
Any galilean (any brand) have blurred edges: it is due to the convexity of the objective lens







PRISMATIC field of view



Prismatics are made of flat lenses:

- sharp edges;
- no aberration;
- high resolution in the entire field of vision.



- CUSTOMISED
- COMFORTABLE
- PRESCRIPTION LENSES
- READY TO BE USED





MADE TO MEASURE TTL: PRODUCT POSITONING







GLAMOUR

Ritorno a linee essenziali, pulite e sempre attuali che si rinnovano periodicamente grazie al rigore della forma. I materiali solidi ma leggeri e i colori neutri si integrano con un design classico.

Back to the basics of design, clean and always alive lines that are periodically reinventing themselves thanks to the accuracy of the form. Solid but light materials, neutral colours to be integrated with a classical design is what we call GLAMOUR.

ONE PLATINUM





ONE PLATINUM





PTAM(











DARK PLATINUM







ONE

SIZE





Universal Fit


ACCESSORIES

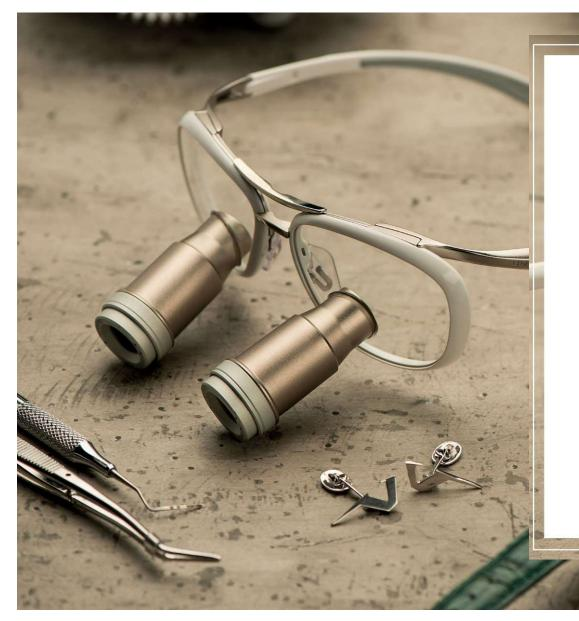


Band

OPTIONAL







Urban Life

U

L'innovazione di questa linea è ibrida: tra l'occhiale da vista e quello sportivo per assecondare le necessità dei tempi moderni. Si ispira dunque alla tradizione per inventare combinazioni sorprendenti con uno stile trasversale alle mode e che dura nel tempo.

The innovation of this line is hybrid: between prescription and sport glasses to meet the contemporary needs. It is inspired by tradition and it aims to create unbelievable combinations with a cross-style, which will last the test of time for URBAN LIFE.



PLATINUM WRAP-AROUND FITTING PRESCRIPTION LENSES SIDE-SHIELDS INCLUDED THICK EDGES TO HIDE **PRESCRIPTION LENSES THICKNESS ADJUSTABLE NOSE PAD IN**

MEDICAL AN-ALLERGIC PCV EASY REPLACEABLE









DARK PLATINUM

























ſΤ

SIZE

54 🗆 17

COLOURS



FITTING

Universal Fit

ACCESSORIES

Side Elastic Protection Band

OPTIONAL

Headlight magnetic adapter





Trendy

Un tocco di stile sofisticato, l'attenzione estrema per i dettagli, la ricerca di nuove forme, linee e dimensioni attraverso la rivisitazione di modelli consolidati, creano risultati insolitamente contemporanei.

A touch of sophisticated style, extreme care for details, challenging the status quo, lines and dimensions by reconsidering consolidated models to get unusual contemporary look that can be categorized by all as TRENDY.





CARBON FIBER TEMPLES





Ash Grey Grey









Ash

SIZE

55 🗆 17 53 🗆 17

COLOURS Image: Colours</td

- FITTING
- Universal Fit

ACCESSORIES

Side Elastic Protection Band

OPTIONAL

Headlight magnetic adapter





SPORT

La dinamicità delle linee sportive e avvolgenti, unitamente alla forma innovativa e a una estrema leggerezza, sono garanzia di comfort assoluto. Gli occhiali di questa linea hanno infatti un fitting "lightweight" che migliora le perfomance permettendo di affrontare sfide sempre più ambiziose.

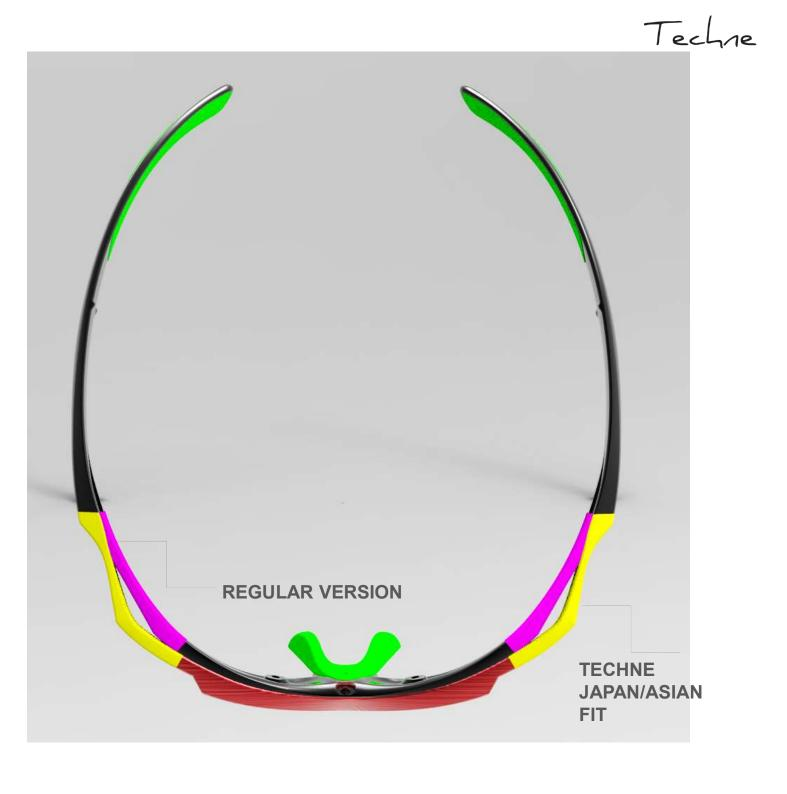
Dynamic, sporty and enveloping lines, together with an innovative shape and complete lightness of materials for providing the best comfort. The glasses of this range have in fact a "lightweight" fitting which improves the performance and allows it to face the challenges of an active SPORT.













Techne

Techne RX

SIZE

54 🗆 22

COLOURS

`

00

U


3.5X

.

SIZE

66 🗆 15

COLOURS







MAGNIFICATION

¥	Galilean	2.0X 🕬 🖘	2,5%	3.0X pr - cr	3.5X
Ū	Prismatic	3.5X xs	4.0X xs	5.0X xs	

FITTING

- Western Fit
- Japan/Asian Fit

ACCESSORIES

5 Elastic Band



P.	
Headlight	
magnetic	
adapter	

Black/Green	=/		
	_/		
White/Red			
White/Pink	MAGI	VIFICAT	ION
▼ Galilean		2,5X ere	
Prismatic	3.5X xs	4.0X xs	5.0X xs

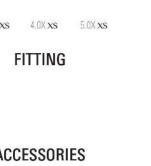
- Western Fit
- Japan/Asian Fit

ACCESSORIES

Elastic Band

-Headlight magnetic adapter

OPTIONAL







BLACK EDITION

Black Edition è la linea esclusiva, top di gamma e dal lusso raffinato. L'eleganza del nero veste la forma accattivante e dinamica dell'occhiale che garantisce assoluto comfort e perfetta vestibilità, coniugando design e performance, con uno speciale black packaging di stile metropolitano e di tendenza.

Black Edition is the exclusive version, top of the range with a sophisticated luxury touch. The elegant black coats the appealing and dynamic shape, with absolute comfort and perfect fit, combining design with the performance, into a special black packaging of metropolitan style and trend to fully complement the beauty of our BLACK EDITION.

BLACK

Black Edition è la linea esclusiva, top di gamma e dal lusso raffinato. L'eleganza del nero veste la forma accattivante e dinamica dell'occhiale che garantisce assoluto comfort e perfetta vestibilità, coniugando design e performance, con uno speciale black packaging di stile metropolitano e di tendenza.

Black Edition is the exclusive version, top of the range with a sophisticated luxury touch. The elegant black coats the appealing and dynamic shape, with absolute comfort and perfect fit, combining design with the performance, into a special black packaging of metropolitan style and trend to fully complement the beauty of our BLACK EDITION. The totally revamped Black Edition is the luxury premium line of the collection, the essence of our brand identity.

Attention to the details, premium materials, exclusive packaging: the finest loupes now available with One, Ita and Techne.





Techne

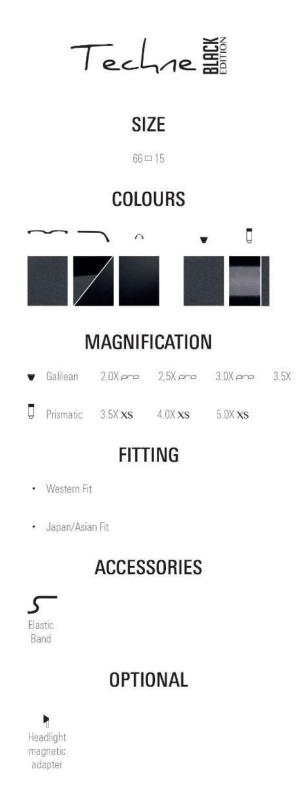




Techne







total black frame and temples
total black XS prismatic body
premium packaging
available with Japan/Asian fit frame

not available on Techne RX



reddot award 2016

winner

















About the Wrinkle Paint:



The "wrinkle paint" combines strong colours with a deep rich texture for a custom look. It is temperature resistant to 350°F (177°C) and is ideal for adding a touch of personal styling to almost any metal surface. It resists color fading, grease, degreasers and severe weather conditions. This tough, durable finish is extremely resistant to rust, corrosion, chipping and cracking.

It is an exclusive finishing used in automotive, nautical, design industries.

It is especially known to be used since the '80s on Ferrari, Lamborghini, Alfa Romeo, Harley-Davidson engines.



Now, for the first time ever in the Loupes industry, on Univet premium Black Edition line.

About this exclusive finishing:











ONE



Prismatic 3.5X xs 4.0X xs 5.0X xs

FITTING


• Universal Fit

ACCESSORIES

Side Elastic Protection Band

OPTIONAL

P Headlight magnetic adapter exclusive Wrinkle Paint finishing;
total black frame and temples;
total black XS prismatic body;
premium packaging.




















MAGNIFICATION

▼ Galilean 2.0X ┍~ 2,5X ┍~ 3.0X ┍~ 3.5X

 Prismatic
 3.5X xs
 4.0X xs
 5.0X xs

FITTING

Universal Fit

ACCESSORIES



OPTIONAL

Headlight magnetic adapter

total black frame and temples; total black XS prismatic body; premium packaging.

Black Edition collection have its dedicate total black luxury packaging



UNIVET





- Univet innovation in loupes industry
- 3 IPD sizes: S / M / L
- Easy and quicker access to TTL market
- The easiest product for sales reps
- Shelf product
- Almost no need of measurements (except working distance)



Quick Loupes range



2,0X pro 2,5X pro 2,5X pro

interpupillary distances (PD)	PD at INFINITE (mm)	PD range covered (mm)
S	60	58-62
м	64	62-66
L	68	66-70



FLIP/UP

- UNIVERSAL
- VERSATILE
- OVERSPEC ON GLASSES



FLIP/UP: magnification

Galilean



Prismatic











•

•

٠

- •







- Intuitive adjustment
- Balanced frame guarantee optimal weight distribution
- Protection shield included (removable)
- Up to 6.0x magnification



HEADGEAR



- Comfortable product
- •

TTL Product positioning


	Model	Positioning	Target			
TTL QUICK LOUPES						
Quick selling process, no fittings; ideal for customers who are happy with 2,5X;						
	Techne	Univet flagship product, most comfortable frame, design product;	customers unhappy of their existing heavy loupes; customers who do not need prescription lenses. good upgrade from flip/up.			
	mod. 546	Most lightweight model; less expensive loupes of the range;	Customers who need eyes protection; customers price sensitive; students, hygienists.			
	Т	TL CUSTOM MADE				
Customers interested in hi	gher magnifications	than 2,5X and need prescription	n lenses. All the frames available.			
Galilean PRO	2,0X 2,5X 3,0X	larger field of vision and depth of field; very luminous optics.	customers at their first pair of loupes; for general use.			
Galilean	3,5X	higher magnification but narrow field of vision and depth of field.	recommended to those who wants strictly 3.5X and are not willing to invest more in a prismatic.			
Prismatic XS	3,5X 4,0X 5,0X	best optical quality of the industry. hi-resolution. lightweight and small optics.	upgrade from galilean. upgrade from existing heavier prismatics. recommended for endodontics and specific applications.			



TTL Product positioning

Category	Model	Positioning	Target
Sport	Techne	Univet bestselling product, most comfortable frame;	Customers unhappy of their existing heavy loupes; customers who do not need prescription lenses. Young generation who like sporty design frame.
	Techne RX	Sport frame with capability of fitting prescription lenses: unique product in the market;	Customers who wears glasses; but are looking for comfortable wrap around fitting.
Trendy	Ash	Trendy style frame of the range, with noble material as carbon fiber; Customers attracted by with Much appreciated by w	
Glamour			Customers who want high end products; customers who prefer bigger frames.
		Univet newest flagship product. Unparalleled design, top of the range.	Customers who love contemporary design in comfortable frame. Customers who pay attentions to the details. Customers attracted by the newest models.





Headlights

Per esaltare e ottimizzare i benefici dei nostri sistemi ingrandenti offriamo soluzioni di illuminazione specificatamente dedicate all'utilizzo dentistico e chirurgico. La risoluzione, l'intensità dell'illuminazione e l'autonomia sono proprietà ideali che ne esaltano ulteriormente le prestazioni.

To enhance and optimize the benefits of our magnification systems, we offer LED lighting devices specifically dedicated to dental and surgical applications. The resolution, intensity and the power of the lighting, as well as the long battery life and fast charge are the ideal features that make these products top of their class.



***NOT AVAILABLE IN ALL MARKETS**



FEATURES

Temperatura di colore/Color temperature: 5700 K Intensità luminosa/Brightness: 45000 lux Durata/Battery life: 8h alla max intensità/8h at max brightness Peso faretto/Headlight weight: 28 g

SPOT SHAPE



ACCESSORIES

O Universal UV 525 nm clip-on Filter





FEATURES

Temperatura di colore/Color temperature: 5700 K Intensità luminosa/Brightness: 45000 lux Durata/Battery life: 8h alla max intensità/8h at max brightness Peso faretto/Headlight weight: 28 g

SPOT SHAPE



ACCESSORIES

O Universal UV 525 nm clip-on Filter

- perfect round spot with crisp edges;
- •45.000 lux at 35cm;
- •8 hours battery life;
- wireless charging*
- remote control* (power button / 3 brightness
 - adjustments)
- •replaceable cable;
- coaxial fitting;
- new design and materials.





- 35.000 lux at 35cm
- Battery Life > 8 hours
- Li Ion rechargeable integrated battery
- Made in Italy product
- Round spot
- Excellent balance design/performances/price





- Brighter than Eos 2.0
- 38.000 lux at 35cm
- Squared spot
- Exclusive Black Edition finishing
- Spotlight body compatible with Eos 2.0 power unit
- Battery Life > 8 hours









PERFECT EDGE TO EDGE ROUND SPOT, UNIFORM BRIGHTNESS, NO SHADOWS

35.000 LUX*

38.000 LUX*

45.000 LUX*

* MEASURED AT 35CM

HEADLIGHTS



TTL: THE MEASUREMENTS PROCESS

User's name				
User's age	User's he	eight		
Address/Street			Numbe	Γ.
Postal Code	Town		County Country	
	Ash S Ash L	Black/Red Black/Red	X Working distance	Purple/Grey Purple/Grey
	Techne	White/Red	Black/Green	White/Pink
	Techne RX	White/Red	Black/Green	White/Pink
	Iris S	Pink	Black	
	Iris S Iris L	Pink Orange	Black Black	

max 17 letters

.

Frame Customization: max 17 letters

PRESCRIPTION IN OUTER LENSES IA

200.	Distance	
IOI	Close-up	
	Bifocal	

RIGHT EYE			LEFT EYE			
Sph	Cyl	Axis		Sph	Cyl	Axis
-			distance			
			intermediate			
-			close-up			
			add			
-						

PD MEASUREMENT





HOW TO MEASURE THE WORKING DISTANCE (traditional way)

- Working distance is the distance from the front of the one's eye to the desired operating sight
- Measure the customer's NORMAL vision
 - ✓ Measure without loupes on
 - ✓ If the customer wears glasses, measure with glasses on
- Position the customer at their normal working position
- Measure from the front of the eye to the operating site

Then chose the most appropriate WD:

300mm 350mm 400mm 450mm



L.				
Body Size	up to 1,75 m	1,75 m - 1,95 m	over 1,95 m	
Dentistry:				
Generally	2.5x - 3.2x	2.5x - 3.2x	2.5x - 3.2x	
	250 mm - 340 mm	340 mm - 400 mm	400 mm - 520 mm	
Endodontics	2.5x - 4.5x	2.5x - 4.5x	2.5x - 4.5x	
	340 mm - 420 mm	420 mm - 460 mm	460 mm - 520 mm	
Dental Technics	3.0x - 5.5x	3.0x - 5.5x	3.0x - 5.5x	
	340 mm - 420 mm	420 mm - 460 mm	460 mm - 500 mm	



INTERPUPILLARY DISTANCE (PD)



- Interpupillary distance, or PD, is distance from the center of one pupil to the center of the other, with the bridge of the nose being the center point
- PD is measured in millimeters using a PD meter
- Manufacturing uses PD to position the telescopes directly in front of the customers pupils
 - The eyes naturally converge when the loupe wearer focuses his/her vision on a near object.
 - The telescope must be positioned in the carrier lens to properly follow this path of eye convergence.
 - ✓ Correct convergence negates any diplopia (double vision)
- Manufacturing also uses PD to properly position Rx carrier lenses into the frame
 - If a prescription is not installed into the frame correctly, it will not allow the person to see clearly, adversely affecting the magnification



HOW TO MEASURE PD

- Turn on the PD meter and set the distance lever to infinity (∞)
- Lightly place the forehead bar and nose pad of the PD meter onto the customer's forehead and nose. Allow the customer to hold the PD meter
- Be sure that the meter is straight and level





HOW TO MEASURE PD

- Instruct the customer to stare at the green dot
- When you observe through the viewfinder, you will see a light spot reflected on each of the customer's pupils
- Slide the horizontal adjustment levers to move the PD indicating needles directly over the light on each of the customer's pupils
- Transcribe the digital value displayed for theRight and Left eye onto the order form



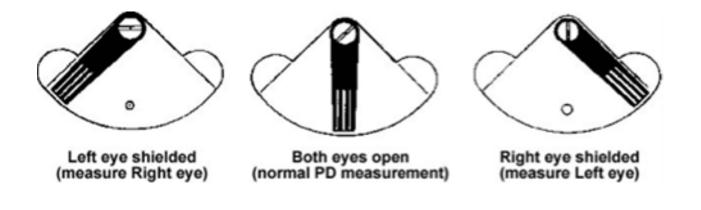




DIGITAL VALUES

HOW TO MEASURE PD


- The PD measuring process described thus far is for people with binocular vision, which will be the overwhelming majority of our customers
- However, in such cases as the customer has a functional defect in binocular vision, you can also measure just a single eye
- To measure eyes separately, shield the opposite eye by changing over the eye shield lever on the backside of the PD meter.
- Slide the shield as shown below to take the infinity and for each eye one at a time






PD METER CALIBRATION

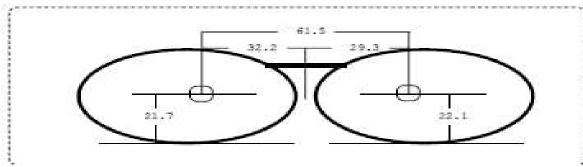
- You should make it a habit to check the calibration of your PD meter on a weekly basis, or after it has experienced some sort of trauma
- Set the dial to Infinity
- Look through the meter and line up the needles with the small black notches at the bottom center of the viewing field
- The reading should equal 60





PICTURE FOR PUPILLARY HEIGHT



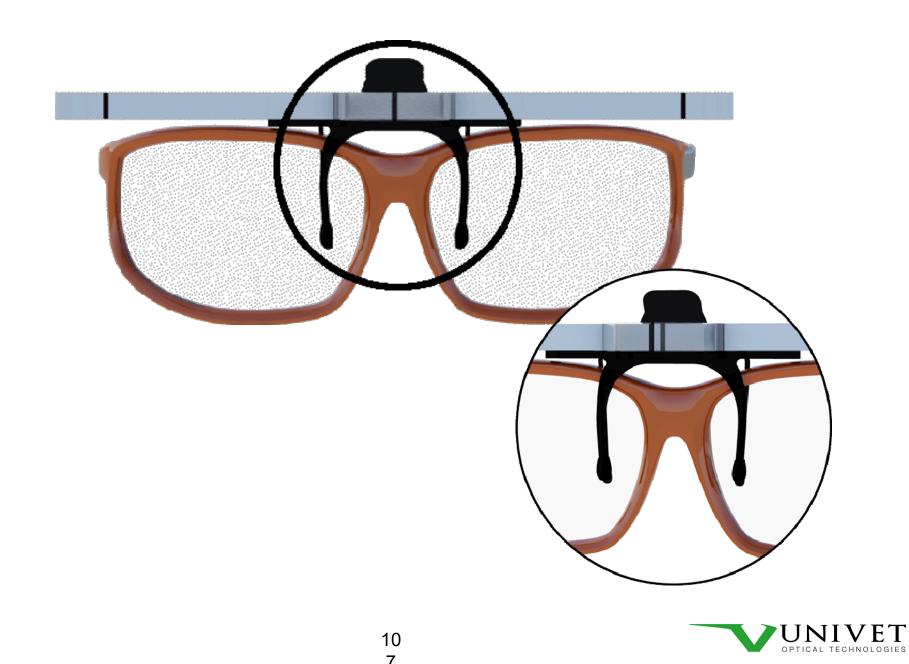




TOOL FOR PICTURES







HOW TO TAKE THE PICTURES





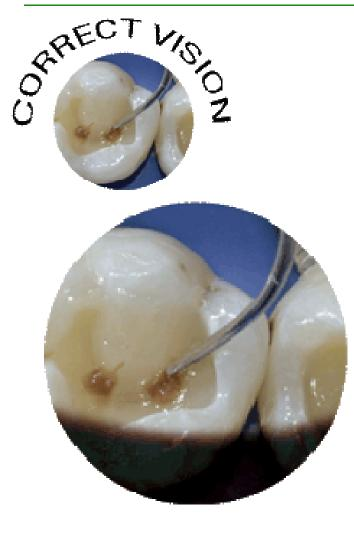
- Warranty: loupes 3 years, LED 1 year from purchasing date;
- **Return**: mandatory sending the goods with the original packaging, RM form properly filled and delivery document.

Please contact your customer service Ms.Eletta Bellandi <u>bellandie@univet.it</u> Ms.Daniela Orsini orsinid@univet.it

BEFORE SENDING ANY PARCEL TO UNIVET



TTL TROUBLESHOOTING







Loupes fits too high: open the nose pad to adjust the fitting



TTL TROUBLESHOOTING









Loupes fits too low: tighten the nose pad to adjust the fitting



THIS PRESENTATION IS FOR CONFIDENTIAL USE ONLY DO NOT DIVULGATE TO THIRD PARTY OUT OF YOUR ORGANIZATION WITHOUT OUR WRITTEN CONSENT.



Via G.Prati 87 Rezzato - Italy info@univet.it

Copyright

All pictures and graphics material are freehold property of Univet srl. All rights are reserved and every reproduction is prohibited according to the law n.633 22nd of April 1941 and following modifications, excepting written licence from Univet srl once looked over the graphic artwork.

> 11 2